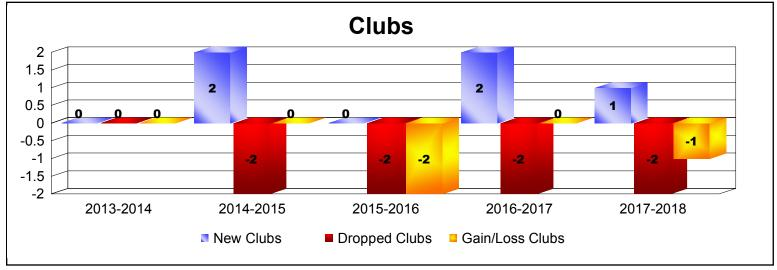
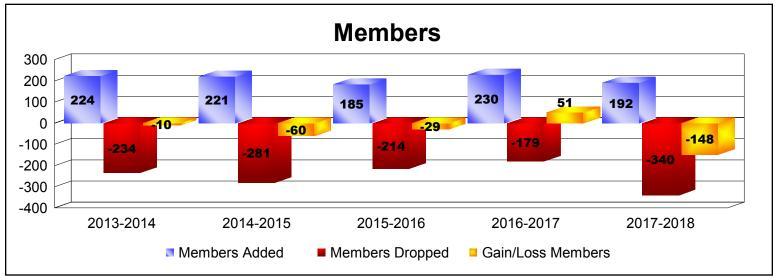
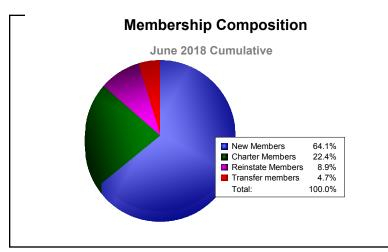
District 4 C5

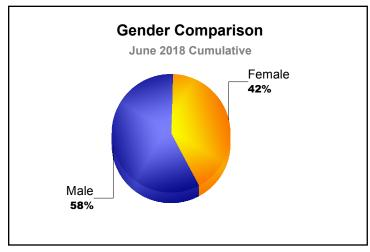
As of June 2018 Cumulative

Year	New Clubs	Dropped Clubs	Gain/ Loss Clubs	New Members	Charter Members	Reinstate Members	Transfer Members	Total Member Added	Total Members Dropped	Gain/ Loss Members
2013-2014	0	0	0	198	0	12	14	224	-234	-10
2014-2015	2	-2	0	153	45	10	13	221	-281	-60
2015-2016	0	-2	-2	140	24	9	12	185	-214	-29
2016-2017	2	-2	0	154	58	6	12	230	-179	51
2017-2018	1	-2	-1	123	43	17	9	192	-340	-148
Average	1	-2	-1	154	34	11	12	210	-250	-39









MBR0065 Page 1 of 1 8/27/2018 9:20:53AM